Total Assets \$1,100,000 \$1,000,000 \$900,000

2019

2018

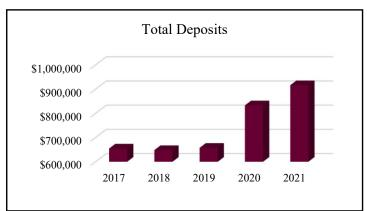
2020

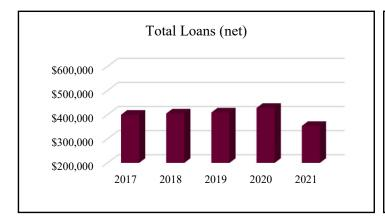
2021

\$800,000

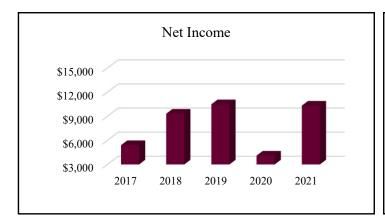
\$700,000

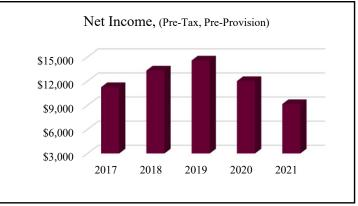
2017











CONSOLIDATED	2017	2018	2019	2020	2021
Total Assets	\$771,488	\$771,791	\$790,179	\$983,607	\$1,067,265
Total Deposits	\$654,542	\$648,252	\$657,760	\$833,347	\$916,445
Total Loans (net)	\$399,781	\$404,892	\$409,133	\$428,092	\$353,119
Shareholders' Equity	\$71,944	\$79,241	\$90,327	\$96,881	\$95,522
Net Income	\$5,399	\$9,314	\$10,490	\$4,102	\$10,315
Net Income (Pre-Tax, Pre-Provision)	\$11,248	\$13,318	\$14,575	\$12,010	\$9,144