2022

Total Assets \$1,100,000 \$1,000,000 \$900,000 \$800,000

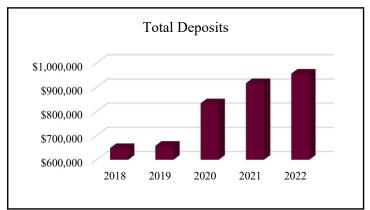
2020

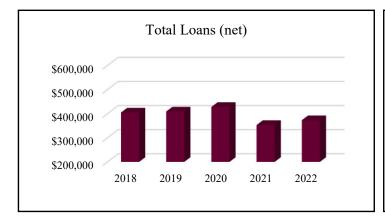
2021

\$700,000

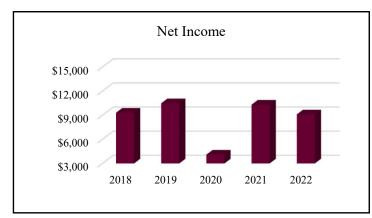
2018

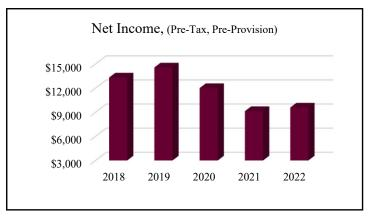
2019











CONSOLIDATED	2018	2019	2020	2021	2022
Total Assets	\$771,791	\$790,179	\$983,607	\$1,067,265	\$1,055,153
Total Deposits	\$648,252	\$657,760	\$833,347	\$916,445	\$955,728
Total Loans (net)	\$404,892	\$409,133	\$428,092	\$353,119	\$373,058
Shareholders' Equity	\$79,241	\$90,327	\$96,881	\$95,522	\$58,658
Net Income	\$9,314	\$10,490	\$4,102	\$10,315	\$9,102
Net Income (Pre-Tax, Pre-Provision)	\$13,318	\$14,575	\$12,010	\$9,144	\$9,589